

ANNA-50-7-M

~20° medium beam with 7 optics

TECHNICAL SPECIFICATIONS:

Dimensions Ø 50 mm
Height 10.7 mm
Fastening pin, glue
Colour clear

Box size 480 x 280 x 300 mm

Box weight 7.1 kg

Quantity in Box 512 pcs

ROHS compliant yes 1



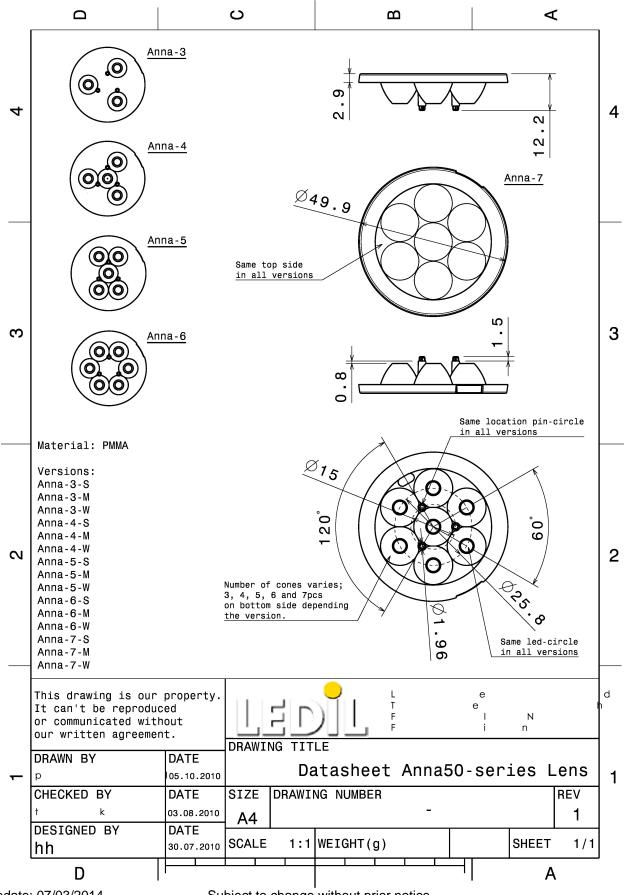
MATERIAL SPECIFICATIONS:

ComponentTypeMaterialColourANNA-50-7-MLens arrayPMMAclear



PRODUCT DATASHEET

C11679_ANNA-50-7-M



PHOTOMETRIC DATA (MEASURED):

CREE \$

LED XB-D

FWHM 22.0°

Efficiency 87 %

Peak intensity 3.450 cd/lm

Required components:

CREE ÷

LED XP-E

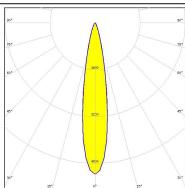
FWHM 19.0°

Efficiency 91 %

Required components:

Peak intensity 5.200 cd/lm





CREE 🚓

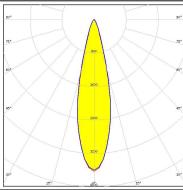
LED XP-G

FWHM 25.0°

Efficiency 91 %

Peak intensity 3.600 cd/lm

Required components:



MUMILEDS

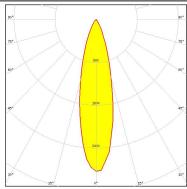
LED LUXEON A

FWHM 26.0° Efficiency 84 %

Peak intensity 2.840 cd/lm

Required components:





PHOTOMETRIC DATA (MEASURED):

MUMILEDS

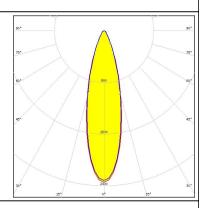
LED LUXEON Rebel

FWHM 18.0°
Efficiency 87 %
Peak intensity 5.000 cd/lm
Required components:

MUMILEDS

LED LUXEON Rebel ES

FWHM 27.0°
Efficiency 87 %
Peak intensity 2.300 cd/lm
Required components:



WNICHIA

LED NCSxx19A

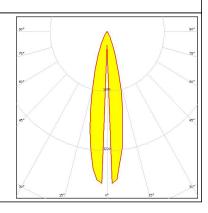
FWHM 23.0° Efficiency 89 %

Peak intensity 3.200 cd/lm

Required components:

WNICHIA

LED NF2x757A
FWHM 20.0°
Efficiency 90 %
Peak intensity 4.080 cd/lm
Required components:



PHOTOMETRIC DATA (MEASURED):

WNICHIA

LED NVSxx19A

FWHM 25.0°

Efficiency 89 %

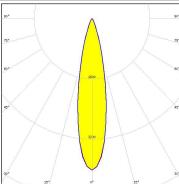
Peak intensity 2.900 cd/lm

Required components:

OSRAM Opto Semiconductors

LED Oslon SSL 150

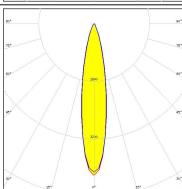
FWHM 22.0°
Efficiency 89 %
Peak intensity 4.000 cd/lm
Required components:



OSRAM Opto Semiconductors

LED Oslon SSL 80

FWHM 20.0°
Efficiency 88 %
Peak intensity 4.200 cd/lm
Required components:





PHOTOMETRIC DATA (SIMULATED):

SEOUL SEMICONDUCTO

LED Z5
FWHM 23.0°
Efficiency %
Peak intensity cd/lm

Required components:

SHARP

LED Double Dome (GM2BB)

FWHM 24.0°
Efficiency %
Peak intensity cd/lm
Required components:



GENERAL INFORMATION:

NOTE: The typical beam angle will be changed by different color, chip size and chip position tolerance. The typical total beam angle is the full angle measured where the luminous intensity is half of the peak value.

MATERIALS:

As part of our continuous research and improvement processes, and to ensure the best possible quality and availability of our products, LEDiL reserves the right to change material grades without notice.

PRODUCT DATA USER AGREEMENT AND DISCLAIMER:

The measured data in the provided downloadable LEDiL Product Datasheets and Mechanical 2D-Drawings is rounded and provided as reference for planning. LEDiL Oy's optical specifications have been verified by conducting performance testing of the products in accordance with the company's quality system. The reported data are averaged results of multiple measurements with typical variation. LEDiL Oy reserves the right to without prior notification make changes and improvements to its products.

LEDiL Oy assumes neither warranty, nor guarantee nor any other liability of any kind for the contents and correctness of the provided data. The provided data has been generated with highest diligence but the provided data may in reality not represent the complete possible variation range of all intrinsic parameters. Therefore, in certain cases a deviation from the provided data could occur.

LEDiL Oy reserves the right to undertake technical changes of its products without further notification which could lead to changes in the provided data. LEDiL Oy assumes no liability of any kind for the possible deviation from any provided data or any other damage resulting from the usage of the provided data.

The user agrees to this disclaimer and user agreement with the download or usage of the provided files.

LEDIL Oy

Joensuunkatu 13 FI-24240 SALO Finland

LEDiL Inc.

228 West Page Street Suite D Sycamore IL 60178 USA

Local sales and technical support

www.ledil.com/ where_to_buy

Shipping locations

Salo, Finland Hong Kong, China

Distribution Partners

www.ledil.com/ where_to_buy